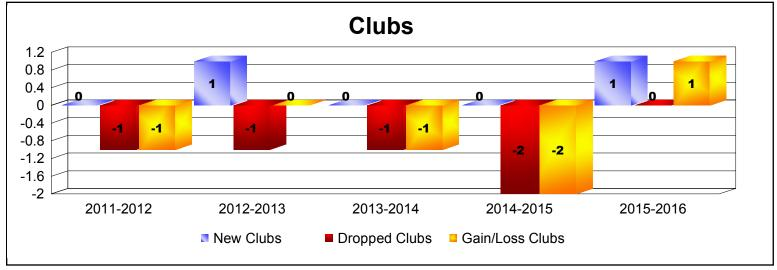
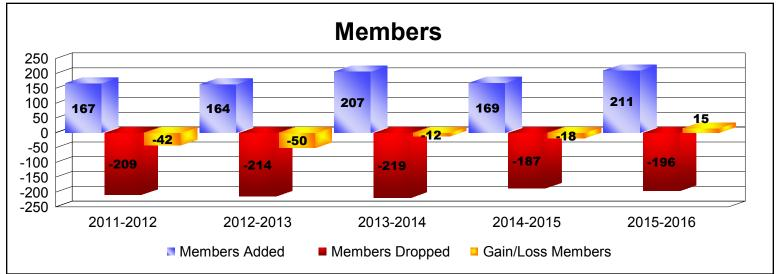
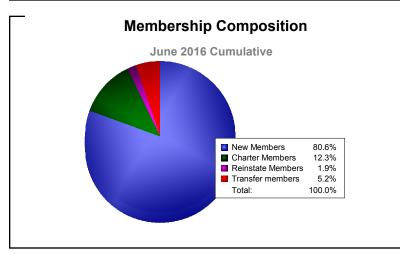
District 103 E

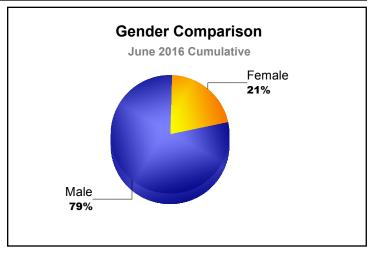
As of June 2016 Cumulative

| Year | New Clubs | Dropped Clubs | Gain/ Loss Clubs | New Members | Charter Members | Reinstate Members | Transfer Members | Total Member Added | Total Members Dropped | Gain/ Loss Members |
|-----------|--------------|------------------|------------------------|----------------|--------------------|----------------------|---------------------|--------------------------|-----------------------------|--------------------------|
| 2011-2012 | 0 | -1 | -1 | 154 | 0 | 7 | 6 | 167 | -209 | -42 |
| 2012-2013 | 1 | -1 | 0 | 129 | 20 | 5 | 10 | 164 | -214 | -50 |
| 2013-2014 | 0 | -1 | -1 | 175 | 0 | 7 | 25 | 207 | -219 | -12 |
| 2014-2015 | 0 | -2 | -2 | 158 | 0 | 4 | 7 | 169 | -187 | -18 |
| 2015-2016 | 1 | 0 | 1 | 170 | 26 | 4 | 11 | 211 | -196 | 15 |
| Average | 0 | -1 | -1 | 157 | 9 | 5 | 12 | 184 | -205 | -21 |









MBR0065 Page 1 of 1 9/15/2016 10:42:17AM